#### 1 February 2021



Dear parents

#### P6 Online Parents' Briefing Via Zoom

We will be conducting our P6 Parents' Briefing on:

| Date    | Wed, 24 Feb 21 (T1 W8)                      |
|---------|---|
| Time    | 2.30 p.m. to 3.15 p.m.                      |
| Purpose | Update parents on:                          |
|         | Level highlights                            |
|         | Curriculum matters                          |
|         | Strategies to support your children at home |

Do note that this is **NOT a Parent-Teacher Conference (PTC)** where parents will be meeting up with teachers separately. PTC will be conducted later in the year and details will be given later.

#### **Sharing Videos on Curriculum Matters**

Before Parents' Briefing, you may wish to view the subject sharing videos using the link below:

| P6 EL/MA/SCI/MT | https://go.gov.sg/sdps2021p6subjectsharing |
|-----------------|--|
|                 |  |

#### **Instructions for Briefing**

Please register using the link: https://form.gov.sg/600e6fb287594c0011a2fdc9

Registration opens from Mon, 1 Feb 21 to Fri, 5 Feb 21. Should you have any queries about curriculum matters after watching the videos, you may wish to submit the questions via the registration link given.

Please ensure that you have your Zoom ready. Instructions for Zoom installation can be found in **Annex A**. Login details of the Zoom Meeting will be sent out via PG closer to the briefing day.

Due to constraints in Zoom Meeting features, we would appreciate if **only one parent** joins the briefing. This is to ensure that there are ample slots for everyone who has signed up for the session.

Should you have further queries, please feel free to call or email your child's Form Teacher. Alternatively, you may also email me at cai\_yuyu@moe.edu.sg. We look forward to your support and presence in the briefing!

Yours sincerely Mrs Jaslyn Lim Assistant Year Head



#### Guide to download Zoom and access a Zoom Meeting



Zoom is a software that allows people to have video conferencing and chat.



## How do I get the Zoom app on my device?

## **Downloading Zoom**

#### For Computers Running Windows and Mac OS

Parents accessing the Zoom meeting using Windows or Apple desktop/laptop computers do <u>not</u> have to download any application/extension.

#### For iPads/iPhones, Android phones/tablets, Chromebooks

Parents accessing the Zoom meeting using iPads and iPhones, or Andriod phones and tablets, or Chromebooks will have to download the Zoom application/extension prior to accessing Zoom for the first time.




1. For **Apple or Android devices**, scan the QR codes below to download the application.



For Chromebooks

 For Chromebook, go to the Chrome Web Store: <a href="https://chrome.google.com/webstore/">https://chrome.google.com/webstore/</a> and search for the 'Zoom' extension. Click 'Add to Chrome'.

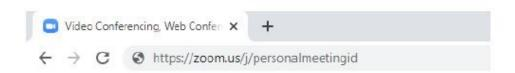


# **Accessing Zoom**

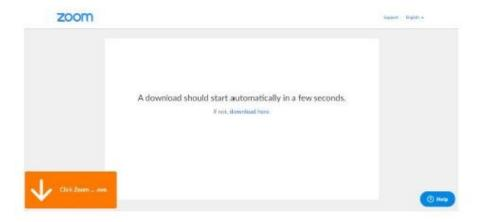
## For computers

You can access Zoom meetings on your personal laptops and desktops by following the steps below.

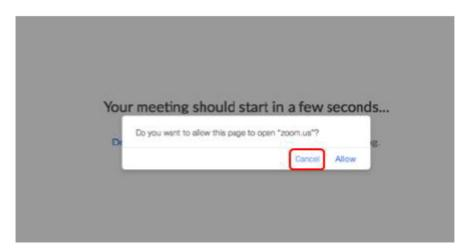
1. Using your Chrome browser, click on the Zoom link given.



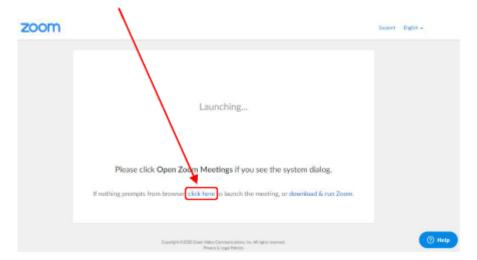
 A download may automatically begin, if this happens, you do not need to run the program but just refresh the web page.



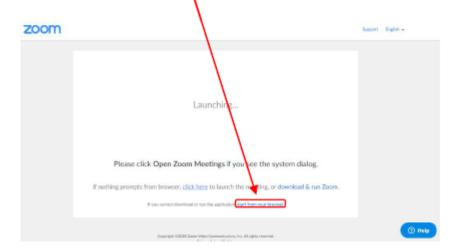
3. A popup may appear, and if this happens, click 'Cancel'. Whenever prompted, click 'Cancel'.



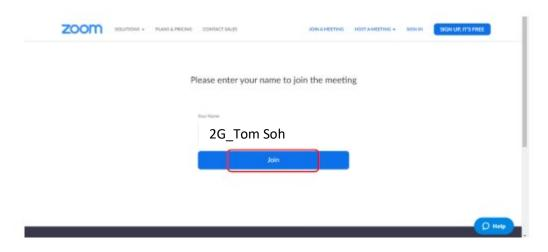
4. Click 'Click here' to join the meeting.



5. Click 'Start from your browser' and the Zoom meeting should appear.



6. Key in your child's name in the format of: **Class\_Name**, e.g. 2G\_Tom Soh. Click '**Join**'.



7. Click 'Mute' to silence the audio upon joining the meeting, and 'Start video' to share your video with the teacher. Upon joining the meeting, wait for the teacher's instructions.

### For other devices

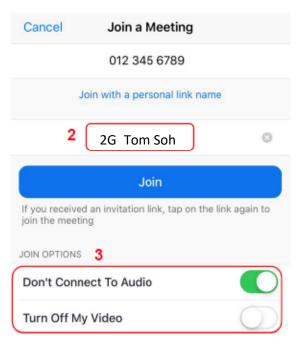
These devices include iPhones and iPads, or Android phones and tablets, and Chromebooks.

Click on the Zoom link given.

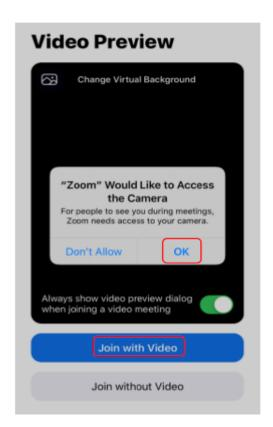


2. Key in your child's name in the format of: **Class\_Name**, e.g. 2G\_Tom Soh. Click '**Join**'.

 Check that 'Don't Connect to Audio' is switched on, and 'Turn off My Video' is switched off. Click on 'Join'.

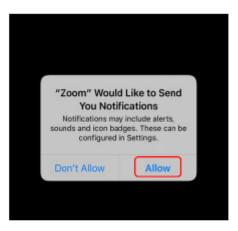


 Click 'OK' to allow Zoom to access the camera, then click 'Join with Video'.

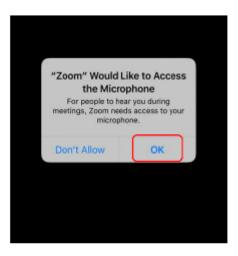


#### **Springdale** Primary School


5. Click 'Allow' to allow Zoom to send you notifications.



6. Click 'OK' to allow Zoom to access the microphone.

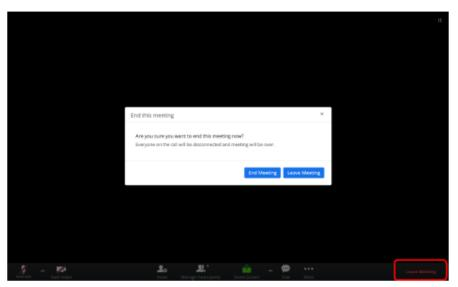


7. Check that your audio is **muted** and that you have **shared video** with the teacher. Wait for further instructions.



# **Leaving a Zoom Meeting**

To end a Zoom meeting, click 'Leave Meeting'.



### **Springdale Primary School**